

# **GEMINI® INTELLIFRESH® COFFEE BREWING SYSTEMS**

## MODELS: GEMSIF, GEMTIF, GEM3IF, GEM5IF, GEM5IFT



# Perfect Heat, Perfect Timing, Perfect Brew.

**Brew the Perfect Cup Now. Serve the Perfect Cup Later.** Brew and hold your coffee at the perfect temperature for as long as you want.

# IntelliFresh<sup>®</sup> remembers so you don't have to.

Once you press Brew, your pre-programmed freshness requirements and desired warming temperature is automatically set. IntelliFresh® Satellite Servers are smart. They remember these settings — not only while at the brewer, but at the remote serving stand too. The exclusive design envelops the satellite vessel with gentle, digital controlled warmth, so the last cup you serve will always taste as fresh as the first. The Gold Cup Series<sup>™</sup> Gemini<sup>®</sup> IntelliFresh<sup>®</sup> proves that high-end brewing systems don't have to be costly and complex to serve perfect coffee.

ITEM	NO	

PROJECT

DATE

# FEATURES AT A GLANCE

**INTELLIFRESH® Technology** – Continuously monitors and holds temperature by gently adding heat to preserve coffee flavor.

- LED notification of freshness timing.
- Gold Cup Series<sup>™</sup> Digital control module provides precise control over all aspects of brewing: time, temperature, volume, plus specialty coffee needs from preinfusion to pulse- brewing to water bypass.



- **Pre-set, one-touch Global Recipes** Based on coffee type, grind and weight. Simplifies profile setting for gourmet results every time.
- Industry's most effective mineral tolerant design. Patented fast-wetting AFS Srayhead Non-immersed water temperature sensor
- Encapsulated Control Board Protects against steam, water and impact.
- Field selectable for 1/2, 1 or 11/2 gal. batch brewing.

# INTELLIFRESH® SATELLITE SERVERS AND WARMERS

- Engineered for easy maintenance smart, water tolerant design. No foam or fiber insulation.
- Temperature can be set thru the digital control board to high, medium or low to preserve peak coffee freshness – Factory set to 185°F. Quality timer is set to 2 hours.



GEM3IF & GEM5IF (Left) GEMSIF (Right)




## **SPECIFICATIONS**

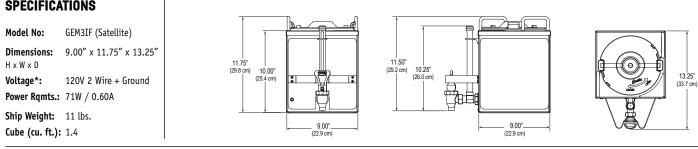
Model No:	GEMSIF10A1000	Model No:	GEMSIF63A1000 (Du
Selections:	3 Brew Batches	Selections:	3 Brew Batches
Dimensions:	30.625" x 9.125" x 22.25"	Dimensions:	30.625" x 9.125"
H x W x D		H x W x D	
Voltage*:	220V/1 Phase	Voltage*:	120V/220V
	3 Wire + Ground		2 Wire/3 Wire +
Power Rqmts.:	4050W 18.5A	Power Rqmts.:	1650W/2800W 1
Water Source:	3/8" Flare	Water Source:	3/8" Flare
Ship Weight:	51 lbs.	Ship Weight:	51 lbs.
Cube (cu. ft.):	6.7	Cube (cu. ft.):	6.7

**SPECIFICATIONS** 





## **SPECIFICATIONS**

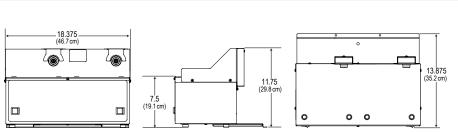


#### **SPECIFICATIONS**

Model No:	GEM5IF (Stand)	
<b>Dimensions:</b> H x W x D	11.625" x 9.25" x 13.875"	
Voltage*:	120V 2 Wire + Ground	
Power Rqmts.:	71W/.60A	
Ship Weight:	10 lbs.	
Cube (cu. ft.):	1.4	

#### **SPECIFICATIONS**

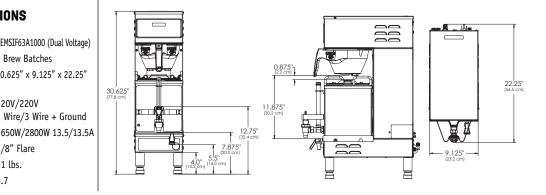
Model No:	GEM5IFT (Stand)	
<b>Dimensions:</b> H x W x D	11.75" x 18.375" x 13.875"	
Voltage*: Power Rqmts.: Ship Weight:	,	
Cube (cu. ft.):	2.8	

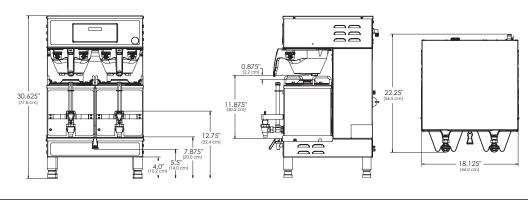


\* Optional 220VAC/3 Phase - Specify 3 Wire or 4 Wire Plus Ground.



6913 Acco Street, Montebello, CA 90640-5403 Telephone: 800-421-6150 · 323-837-2300 Fax: 323-837-2406 www.wilburcurtis.com





9.25 (23.5 cm) 6 11625 (29.5 cm) 7.5 (19.1 cm) 



WARNING - These products can expose you to chemicals including Acrylamide and Bisphenol A (BPA), which are known to the State of California to cause cancer and birth defects or other reproductive harm. For more information visit www.P65Warnings.ca.gov

